
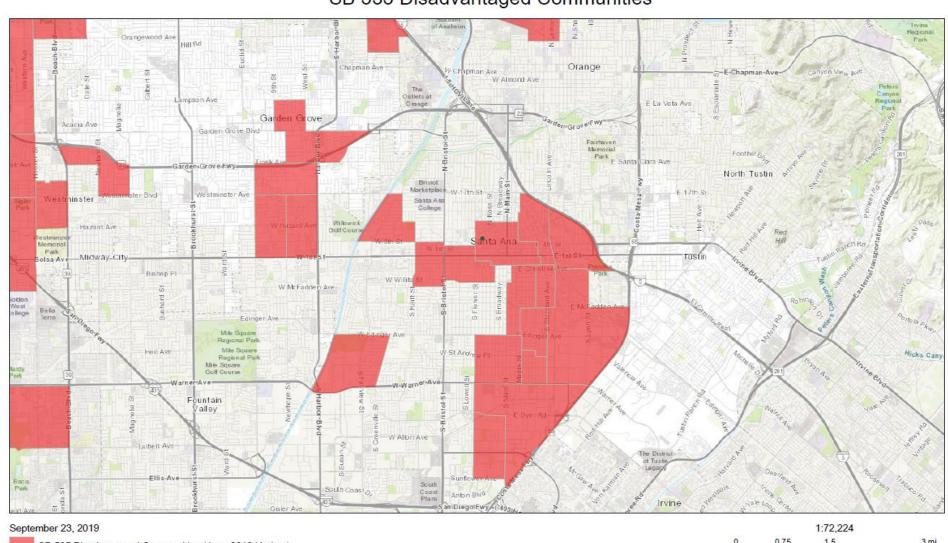


- ATP Cycle 1 (2014)
  - 8 Projects (4.8 million)
- ATP Cycle 2 (2015) -
  - 6 Projects (13.8 Million)
- ATP Cycle 3 (2016)
  - 3 Projects (13.5 Million)
- ATP Cycle 4 (2018)
  - 4 Projects (20.9 Million)




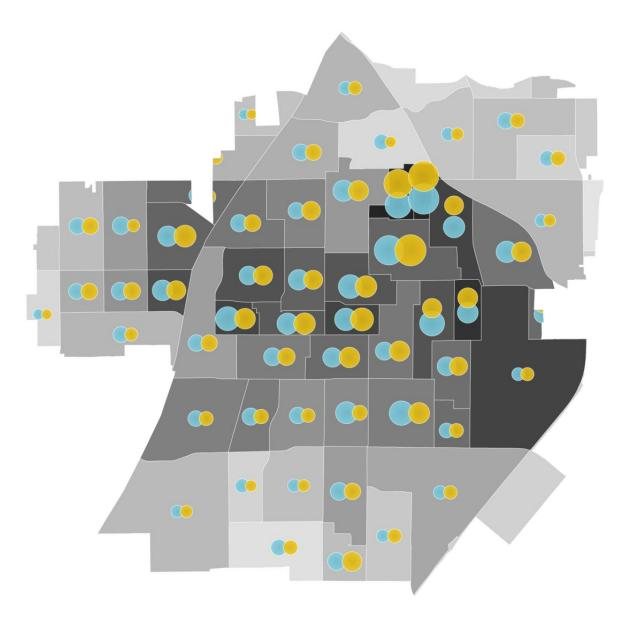


### SB 535 Disadvantaged Communities



SB 535 Disadvantaged Communities (June 2018 Update)






## TOTAL COLLISIONS IN SANTA ANA CENSUS TRACTS

**CONCENTRATION OF:** YOUTH

POVERTY
HISPANIC/LATINO
LOW EDUCATION



#### NUMBER OF PEDESTRIAN COLLISIONS

Low

Medium

High

#### NUMBER OF BICYCLE COLLISIONS

Low

Medium

High















# Santa Ana Bikability Assessment 2014

















