













L©VE T® RIDE

Safer Routes to School

About Love to Ride

Love to Ride provides transportation professionals with the digital tools and data they need.

We work with cities, MPOs and organizations of all sizes to:

- 1) Encourage and support more people to bike and walk
- 2) Gather and analyze useful data for the planning process and for evaluation.





Our Goals for SRTS

- 1) Help all schools to have safe routes to school
- 2) Save SRTS professionals' time and energy
- 3) Make it easier for parents and students to have their voices heard
- 4) Improve the quality and quantity of data collected and used



Current Data Collection for Infrastructure Improvement

Road Safety Audits

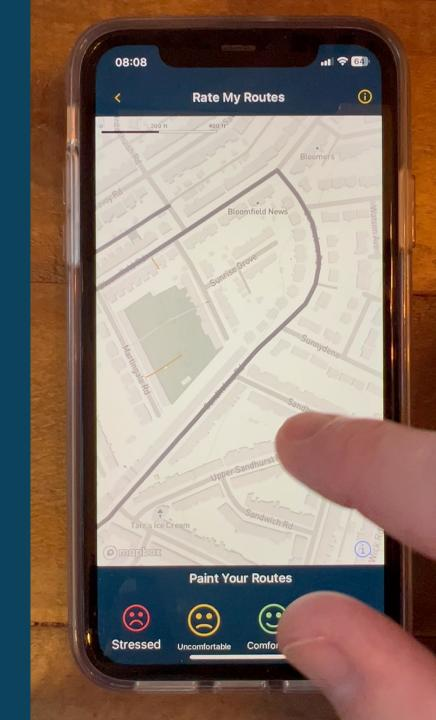
- 1) Time intensive
- 2) Limit to schools serviced per year
- 3) Low parent engagement



Making Data Collection Easier

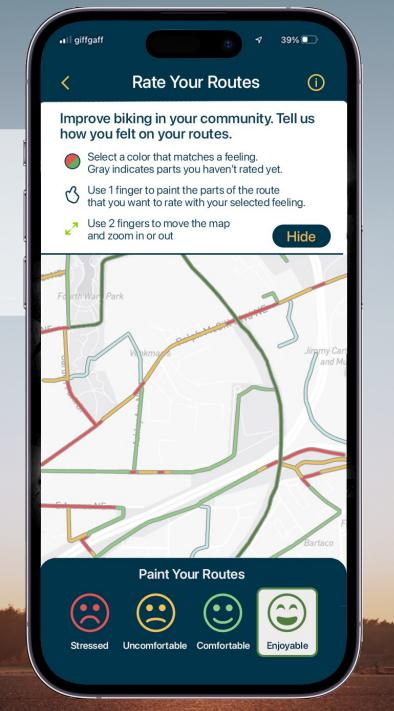
For parents, schools and SRTS teams

- 1) Quick feedback via the app
- 2) More parents able to be included
- 3) Data digitized on entry
- 4) Exportable mapped views

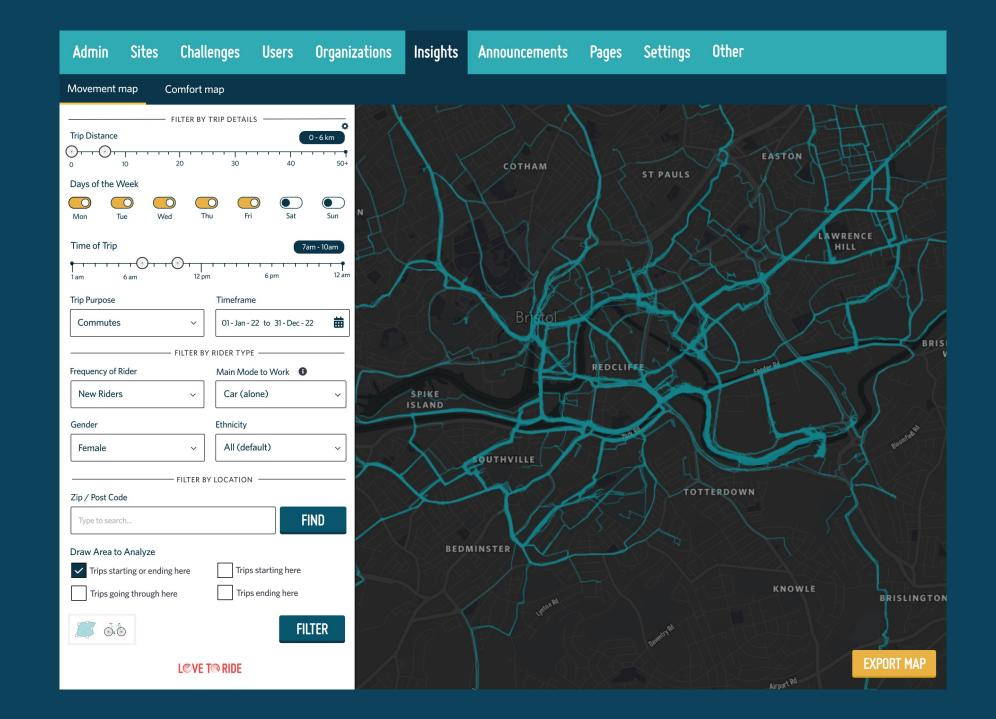


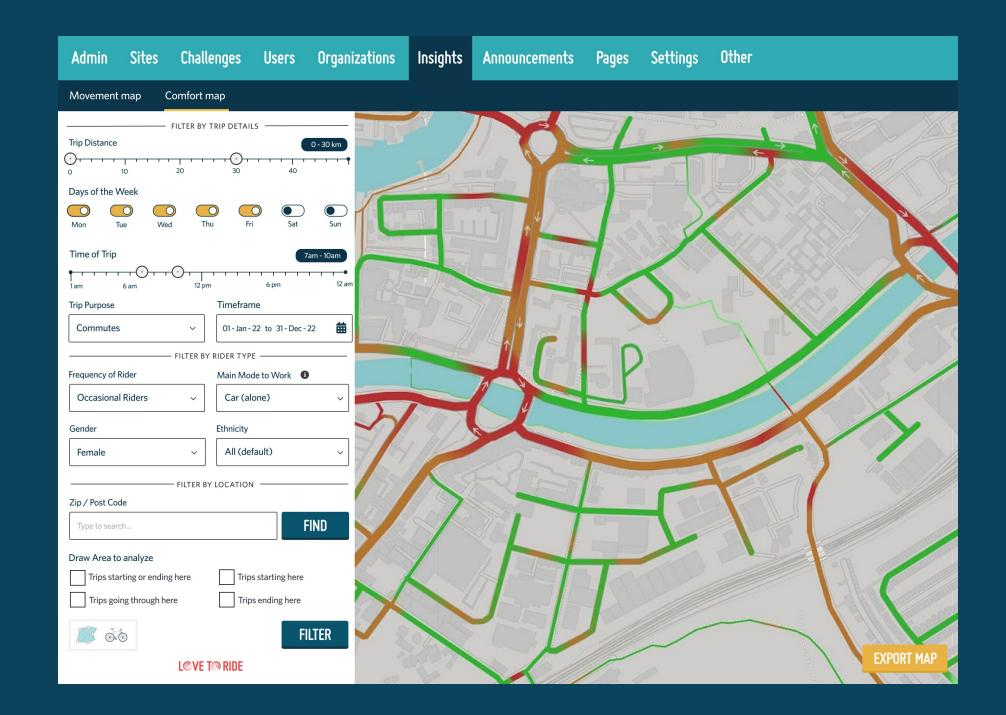
Easy, Scalable, Community Feedback

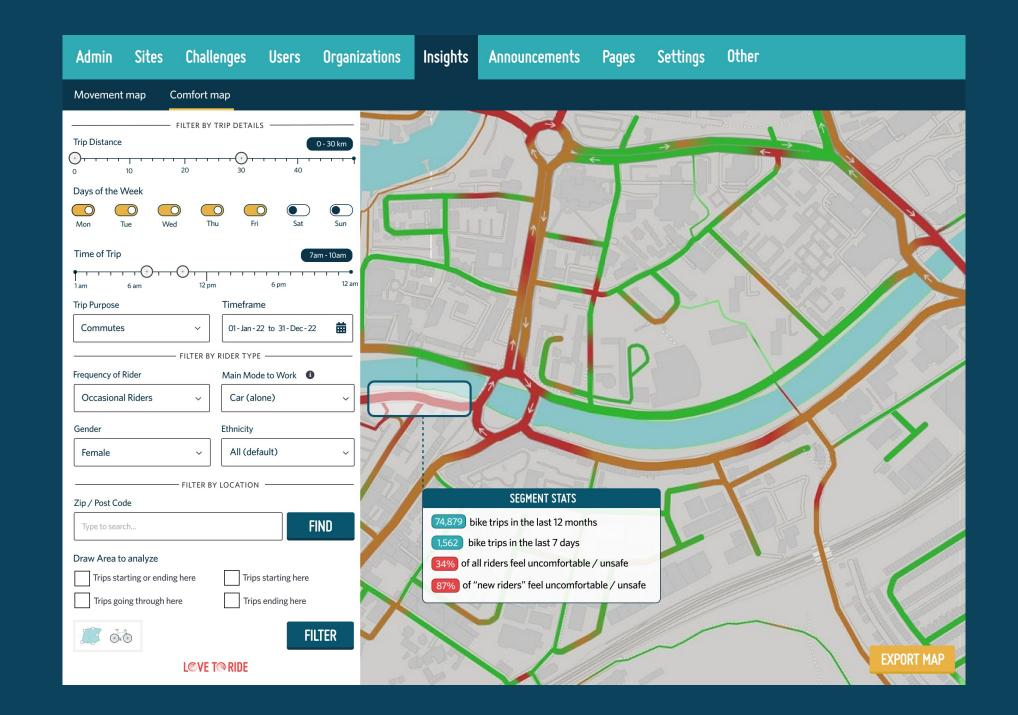
People simply 'paint' with their finger how safe and comfortable they felt on each section of their route to school

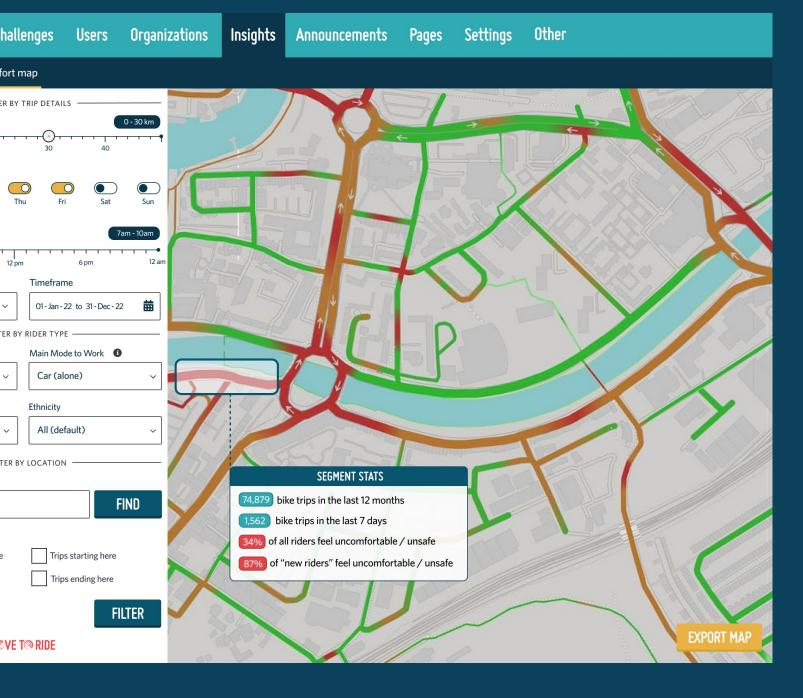










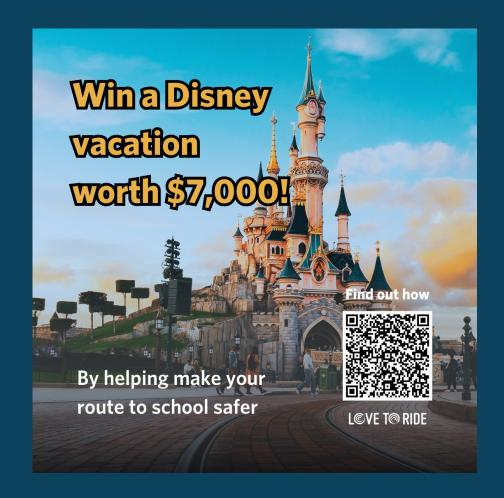


Use the data to:

- Identify hotspots
- Make the business case for investment on parts of the network
- Measure changes in safety after infrastructure improvement

How we can get the data

- 1) Engage parents and students who are already biking and walking to school who know their local routes, e.g. at the school gate in the morning
- 2) Encourage them to help to improve the safety of their route to school
- 3) They use the app to 'rate their routes' for how safe they feel on different parts of the route to school.



Road safety audits typically get 10-50 parents participating.

Supporting more schools

Some programs support 5-10 schools a year with audits.

If a district has 80 schools, that means it will take 5-10 years.

Let's identify at each school the 2-3 most unsafe parts of the road network in months, not years.

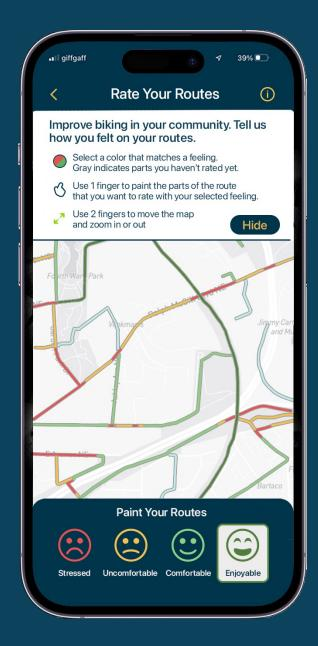
A lower lift for:

- Schools
- Parents
- SRTS teams



SS4A Funding

- 1) Used to collect data
- 2) Data analysis and mapped outputs



Find our more

about.lovetoride.net/SRTS

Thomas Stokell thomas@lovetoride.net

Laura Cisneros laura@lovetoride.net







