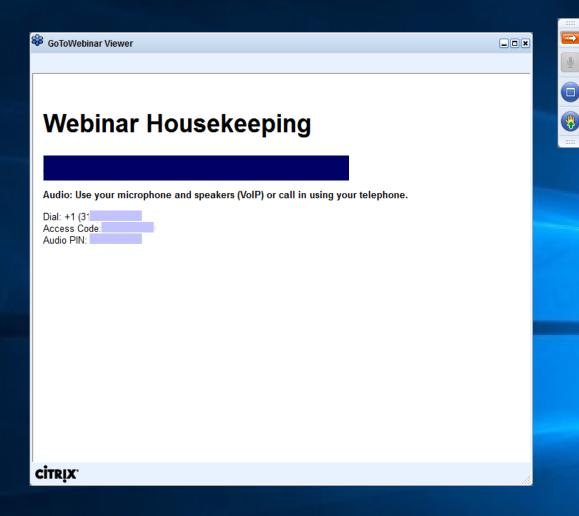


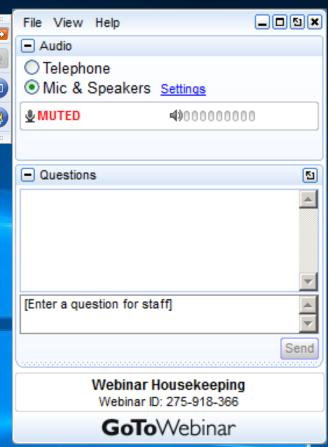
Step by Step:

How to Start a Walking School Bus Program at Your School January 11, 2017 1-2 pm EST

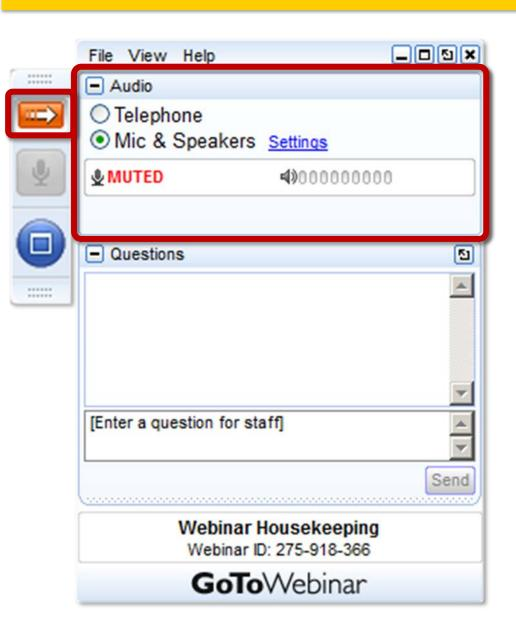




Ask me anything



AUDIO CONTROLS



AUDIO

Open or hide your control panel

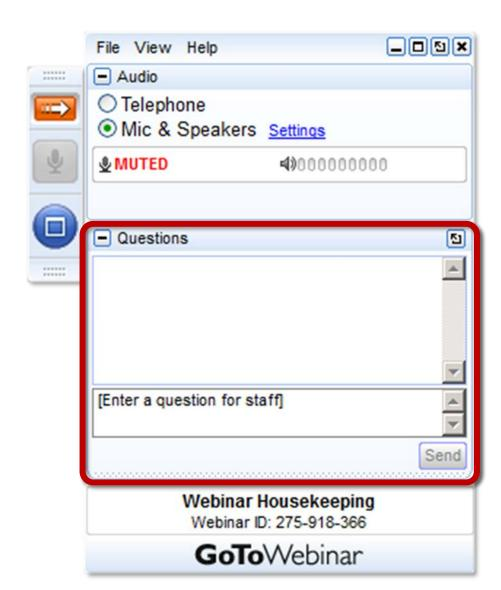
Join audio:

Choose "Telephone" and dial-in using numbers on screen

OR

Choose "Mic & Speakers" to use your computer's sound

HAVE A QUESTION?



QUESTIONS & COMMENTS

Submit your text questions and comments using the Questions Panel



- ▶ BROWSE ADVANCED SEARCH TOOL
- OUR PUBLICATIONS
 WEBINARS
- E-NEWS
- RECURSOS EN ESPAÑOL
- SUBMIT A SUCCESS STORY

Webinars

One of the great ways that we love to share resources and expertise is through our regular webinars. Our webinars feature our staff and incredible advocates, Safe Routes to School program staff, government officials, elected leaders, and others from around the country sharing their knowledge and learning on a diverse range of topics.

Upcoming Webinars



January 14, 2016

The New Federal Transportation Bill: What's the Impact on Safe Routes to School?

In this webinar, the National Partnership's federal policy lead, Margo Pedroso, will review the changes to TAP along with other provisions in the FAST Act that provide opportunities for Safe Routes to School funding and policies that make communities safer for walking and bicycling. This webinar will include a substantial Q&A session.



Are you familiar with Walking School Bus Programs?

Today's Speakers



Michelle Lieberman

Moderator

Safe Routes to School National Partnership



Victoria Custodio, MPH
Active Transportation Safety Program,
Safe and Active Communities Branch
California Department of Public Health



Kate MoeningField Service Manager, Ohio
Safe Routes to School National Partnership



Poll Results!




Promoting Public Health through Walking School Bus (WSB) Programs

Victoria Custodio, M.P.H. Active Transportation Resource Center California Department of Public Health





Background on the WSB Toolkit



 Developed by the Safe Routes to School National Partnership with support from California Department of Public Health (CDPH) and the California Active Transportation Resource Center

WSB: Multiple Health Benefits

- Increased Daily Physical Activity
- Improved Safety
- Increased Family and Community Engagement
- A Cleaner Environment

WSB Toolkit: Great Potential for Widespread Use in California



PublicHealth



Thank you!

Contact:

Victoria Custodio, M.P.H.

Active Transportation Resource Center

California Department of Public Health

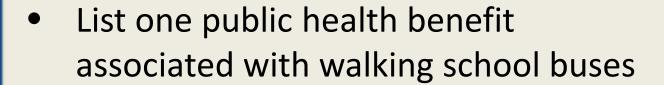
victoria.custodio@cdph.ca.gov

Today's Goals

- Introduce the concept and benefits of a walking school bus;
- Review how to use the toolkit to plan and implement a program; and
- Provide time to ask questions about planning a program, and next steps.



Learning Objectives



- Name two tools within the Step by Step: How to Start a Walking School Bus at Your School toolkit
- Name at least three of the five steps shared during the webinar that helps to start a walking school bus



Definition


What is a Walking School Bus (WSB)?

A walking school bus is a safe and fun way for kids to get physical activity as they travel to and from school with adult supervision.





Benefits: increase the number of students walking and bicycling



Benefits: give children and adults an opportunity to socialize, get to school on time



Benefits: Reduce Traffic Congestion & Transportation Costs

Image: Dan Burton, and AAA





Benefits: Reduce Air Pollution, Improve Air Quality

Toolkit










Table of Contents





Implementation

References

HIAL OU	aconi	
Step-E	sy-Step: How to Start a Walking School Bus at Your School <u>pag</u>	ge 2
Section		
Step Ir	n: Getting Started	ge 4
Sectio	n 2	
Step U	p: Planning Your Route	ge 6
	out: Recruiting Students and Leaders	
and Pr	romoting Your Program	ge 8
	Attracting Students	ge 9
	Recruiting Route Leaders <u>pag</u>	ge 10
	Walking School Bus Route Leader Training	ge 12
	Promoting Your Program	
Sectio	n 4	
Step 0	off: Starting and Running Your Program	ge 14
Sectio	n 5	
Step B	ack: Evaluating and Adjusting Your Program	ge 16
Additio	onal Resourcespag	ge 17
Citatio	ns and Website Linkspag	ge 18
Appen	dix A	
Walkin	g School Bus Planning Worksheet <u>pag</u>	ge 19
Appen	dix B	
Walkin	g School Bus Planning Timeline	e 20





Step In: Getting Started		
Who will help plan and implement WSB?	When will your WSB start?	(date)
My team:	How often will it operate?	
School staff representative:	Once a week: Day	
PTO/PTV/Parent representative:	○ Twice a week: Days	
	Every school Day Other:	

WSBs will be available:

O Before school only O After

How many routes will there be? ___ When will the WSB program end?

Step Up: Planning Your Route

Action	Resource needed	By Whom?	St
Map your route(s)	Student Proximity Map (if available) Walkability Checklist from the National Center for Safe Routes To School: http://www.saferostes.info.org/sites/default/files/walkabilitychecklistpdf		
blentify stops (if needed) and time route	Walking School Bus Stop Schedule		
Make a map	Sample Walking School Bus Route Map Walking School Bus Student Expectation and Code of Conduct		

۰



Walking School Bus (WSB) Planning Timeline

Working back from your start date put all your dates in order from the worksheet, either on a calendar or on the spreadsheet below

Action	Months			Month				Month:				
	Week 1	Week 2	Week 3	Week 4	Week 1	Week 2	Week 3	Week 4	Week 1	Week 2	Week 3	Week
				/	a 3			<i>i</i> .			0 1	G.
				-								

Example:

Action	Month: August				Het Squate				Month: Colore			
	Mark I	Next 2	Next 2	Nex 4	Nec 1	Nex 2	Max 2	Mark 6	Noni:	Mrs.2	Mel	Nest 6
Sort Mill	-									1		
Servitime	2 3		8 3		9 9	-				1		8
Nupper inte			1000									
Propose Mili	8 3		312									
Facruiti, eaders		-										
Perutitativa	- 8 3		8-3									
Traint makes												

22

Appendices



Web-based WSB Leader Training Resources:

- · National Center for Safe Routes to School Module 2: What it Takes to Establish a Sustainable Walking School Bus Program
- · Toledo Walking School Bus Toolkit
- Sonoma County Bicycle Coalition Walking School Bus Volunteer Leader Training
- . Los Angeles County Department of Public Health Let's Walk to School Together!

WSB Training Resources:

- · Walking School Bus Training Checklist
- Walking School Bus Training Agenda
- · Walking School Bus Route Maps
- · Walking School Bus Stop Schedule
- · Walking School Bus Student Expectations and Code of Conduct
- Walking School Bus Route Leader Sign-In/Sign-Out Sheet
- . Walking School Bus Route Leader Checklist
- · Walking School Bus Emergency Contact List
- · Walking School Bus Student List (if needed)
- · Walking School Bus Route Leader Comment Form
- . Walking School Bus Equipment/Supplies List
- · Walking School Bus Route Leader Instruction Card
- . From a Child's Perspective: Principles of Child Pedestrian Injury
- . Basic Walking Safety: Tips to Teach Road Safety to Kids
- · Game Time idea sheet

Promoting Your Program

Promoting your WSB starts before it begins and should continue throughout the year. As word of the program spreads, you may find more students and families are interested.

- · New families moving in to your school's service area should be made aware of the program. Find out if you can provide WSB information in new student registration information. It is best to have information about WSBs shared by school administration in the same way that information about school busing and other transportation information is shared, so work with your school to encourage that approach.
- Promote your events and success to the community! Contact your local media about kick-off and special events, present your success at city council and school board meetings, ask your principal to highlight success in the newsletter, report regularly to your PTO/PTA and civic groups interested in the program, and promote your program on social media channels.
- · Utilize the promotion ideas from the resources below to attract students and leaders to the program. Keep your program in front of students, families and staff, so they are aware of your success, and know how to participate.

Resources:

- equest for Walking School Bus Ro
- Walking School Bus Press Release Walking School Bus Social Media

Click and Save!

- sudent Recruitment Checklist
- · Walking School Bus Route Leader Recruitment





Walking School Bus Press Release

Walking School Bus to Make Its Debut at [SCHOOL] on [DATE].

[SCHOOL] will kick off its walking school bus (WSB) on [DATE], to help students and families walk to and from school safely, and get there on time.

[COORDINATOR NAME]. [SCHOOL]'s WSB coordinator, is organizing and managing the program, which includes student sign ups, WSB leader training and open communications with school administration, students and families. "Walking school buses assist with safety, but they are also healthy for students and the environment, reduce vehicles in and around the school, and are fun and social for all involved."

A WSB is a safe and fun way for children to get physical activity as they travel to and from school with adult supervision. Each bus walks along a set route with one or more adults, picking children up at designated stops along a predetermined route and walking them to school. The process is reversed in

If you are interested in getting involved in the program, or for more information, contact [COORDINATOR NAME] at [CONTACT INFORMATION].

Other content to consider:

- . Testimonials: get quotes from the principal, students, and family members participating in the WSB about the value of the program.
- · Pictures: Provide a picture of the WSB in action. Highlight Walk to School Day events or take pictures of dignitaries or special guests walking with the WSB. Make sure you have photo releases for everyone in the picture
- . Data: If you have data on the number of routes, students participating, or leaders trained or increases in registration, provide that. Interesting data could also include the number of steps students have taken, the number of car trips reduced to the school, or games and learning experiences students have participated in.

Step By Step: How to Start a Walking School Bus At Your School



Start Today!

Who Will Help?

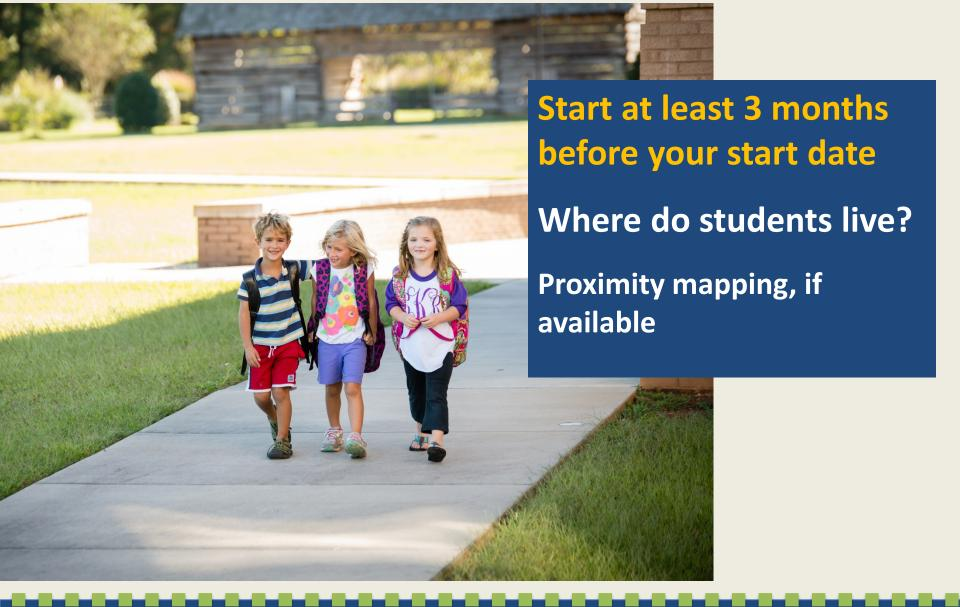
Team Questions:

- What kind of program do you envision?
- How formal will your program be?
- When will it start and end?
- How often will it operate?
- When will it be available?
- How many routes?





1: Step In — Getting Started





Walkability Checklist

How walkable is your community?

Take a walk with a child and decide for yourselves.

Everyone benefits from walking. These benefits include: improved fitness, cleaner air, reduced risks of certain health problems, and a greater sense of community. But walking needs to be safe and easy. Take a walk with your child and use this checklist to decide if your neighborhood is a friendly place to walk. Take heart if you find problems, there are ways you can make things better.




First, you'll need to pick a place to walk, like the route to school, a friend's house or just somewhere fun to go. The second step involves the checklist. Read over the checklist before you go, and as you walk, note the locations of things you would like to change. At the end of your walk, give each question a rating. Then add up the numbers to see how you rated your walk overall. After you've rated your walk and identified any problem areas, the next step is to figure out what you can do to improve your community's score. You'll find both immediate answers and long-term solutions under "Improving Your Community's Score..." on the third page.















Walkability Assessment

Identify Routes


Identify Stops



2: Step Up - Planning Your Route

Create A Map









Walking School Bus Student Expectations and Code of Conduct

Prior to your family's participation in the Walking School Bus (WSB) program, please review the following rules and expectations together. This is a crucial step to make this a fun and safe experience

- 1. There will be one WSB leader walking in front of the children and one behind.
- When getting ready to cross a street, children are to stop and wait for instructions before
- Children should follow directions and "look left, look right, look left" when crossing the street.
- 5. Children should stay within the crosswalk when crossing the street
- WSB leaders will remind children to be aware of car traffic at driveways, intersections, and other
- 7. Participants will be respectful of all other students, the WSB leaders, the neighborhood, and
- Children will not play with toys or use electronic devices during the walk.
- WSB leaders will give a verbal warning if these rules are not followed, and if the behavior

I have read and understand the expectations of a WSB participant with my parent(s)/guardian(s) and

Student Signature	Estate units agent community
	Date
Print Student's Name	
	School
Print Parent/Caregiver Name	
Parent/Caregiver Signature	

Step By Step: How to Start a Walking School Bus At Your School



and roll to school. n and healthy, and green.

Map Key

Recommended Routes with SIDEWALKS

Boads with walkable shoulders



Intersections with CROSSING GUARDS



Intersections with SIGNALS



Safe House for a comprehensive list see www.saferouteschagein.com



CROSS WALKS





3: Step Out – Recruiting and Promoting








3: Step Out – Recruiting and Promoting





Promotion


Current and new audiences

Promote success

Use promotion to attract new members/leaders



3: Step Out - Recruiting and Promoting



Today's the Day!

Host a WSB or Walk to School Day event

Running Your Program Tips



4: Step Off – Starting and Running Your Program

Do Often!

Take These Steps to move in the right direction:

- Review comment forms
- Review surveys





5: Step Back – Evaluating and Adjusting



When will you begin planning a Walking School Bus Program?

Questions





Victoria Custodio, MPH

Active Transportation Resource Center, California Department of Public Health victoria.custodio@cdph.ca.gov



Kate Moening

Field Service Manager, Ohio

Safe Routes to School National Partnership

kate@saferoutespartnership.org

(614) 269-7085

Safe Routes to School National Partnership

www.saferoutespartnership.org



Facebook.com/saferoutespartnership



@saferoutesnow





- ▶ BROWSE ADVANCED SEARCH TOOL
- OUR PUBLICATIONS
 WEBINARS
- E-NEWS
- RECURSOS EN ESPAÑOL
- SUBMIT A SUCCESS STORY

Webinars

One of the great ways that we love to share resources and expertise is through our regular webinars. Our webinars feature our staff and incredible advocates, Safe Routes to School program staff, government officials, elected leaders, and others from around the country sharing their knowledge and learning on a diverse range of topics.

Upcoming Webinars



January 14, 2016

The New Federal Transportation Bill: What's the Impact on Safe Routes to School?

In this webinar, the National Partnership's federal policy lead, Margo Pedroso, will review the changes to TAP along with other provisions in the FAST Act that provide opportunities for Safe Routes to School funding and policies that make communities safer for walking and bicycling. This webinar will include a substantial Q&A session.



